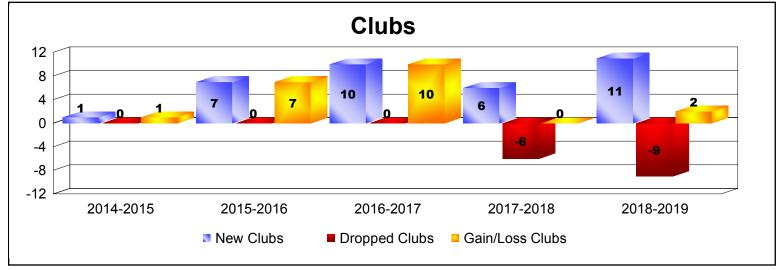
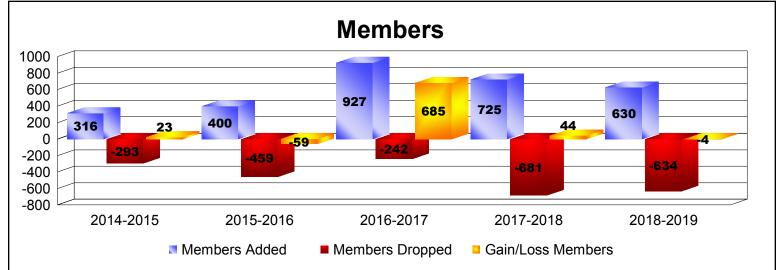
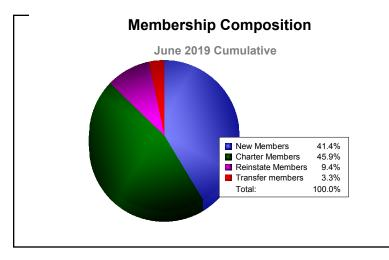
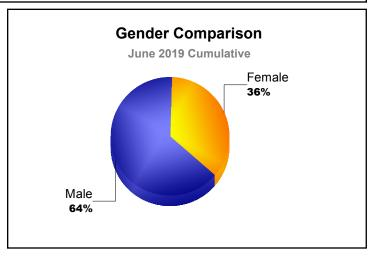
District 3233G2 As of June 2019 Cumulative

Year	New Clubs	Dropped Clubs	Gain/ Loss Clubs	New Members	Charter Members	Reinstate Members	Transfer Members	Total Member Added	Total Members Dropped	Gain/ Loss Members
2014-2015	1	0	1	254	31	18	13	316	-293	23
2015-2016	7	0	7	222	155	13	10	400	-459	-59
2016-2017	10	0	10	650	240	26	11	927	-242	685
2017-2018	6	-6	0	535	146	32	12	725	-681	44
2018-2019	11	-9	2	261	289	59	21	630	-634	-4
Average	7	-3	4	384	172	30	13	600	-462	138









MBR0065 Page 1 of 1 10/3/2019 3:10:38PM